fulcrum

product specification

DF463

Dual High-Frequency Horn





Overview

The DF463 is a high-output, dual high-frequency horn providing a precise 60° x 30° pattern for applications where spot-fill of high frequencies is required. Dual 4 inch diaphragm high frequency compression drivers provide substantial output suitable for mid to long throw applications.

Fulcrum Acoustic's **TQ**[™] processing leads to exceptional clarity and precise transient response, even at very high sound pressure levels. The required digital signal processing can be provided by one of many supported platforms.

The DF463 is particularly effective in applications where supplemental HF coverage may be required due to occlusion from the primary loudspeakers by hockey dasher boards, building structural elements, or similar.

Performance Specifications¹

Operating Mode Single-amplified w/ DSP

Operating Range² 320 Hz to 20 kHz

Nominal Beamwidth

60° x 30°

Transducers

 $2x\;4.0^{\prime\prime}$ titanium diaphragm, neodymium magnet compression driver

Power Handling @ Nominal Impedance ³ 40 V (400 W @ 4 Ω)

Nominal Sensitivity @ Input Voltage ⁴ (whole space) 115 dB @ 2.00 V

Nominal Maximum SPL (peak / continuous) 147 dB / 141 dB

Equalized Sensitivity @ Input Voltage ⁵ 113 dB @ 2.00 V

Equalized Maximum SPL (peak / continuous)⁶ 145 dB / 139 dB

Recommended Power Amplifiers 400 W to 800 W @ 4 Ω

Physical Specifications

Connections (2) Neutrik NL4 Speakon Pin 1+/-: HF Pin 2+/-: NC

Mounting / Suspension Points

(4) M10 x 1.5 eye bolt angle points, (2) M10 x 1.5 yoke points, (1) M10 x 1.5 pull back point

Dimensions / Weight

See page 5

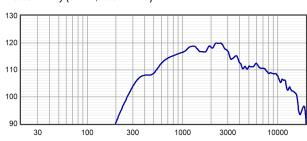
Finish

Black or white painted enclosure

Options

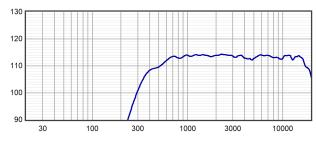
YK-DF4 yoke bracket, Terminal strip input, Custom color finish



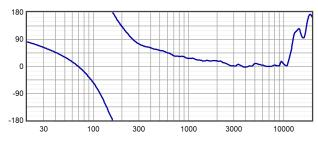


Axial Sensitivity (dB SPL, 2.00 V @ 1 m)^{7, 8}

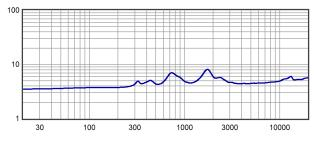
Axial Processed Response (dB)^{7,9}



Axial Processed Phase Response (degrees)^{7, 10}

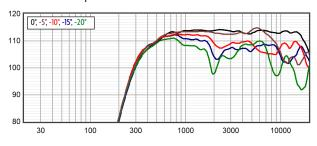


Impedance (ohms)

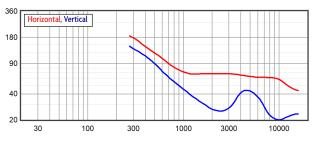




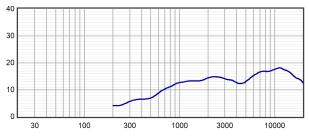
Vertical Off Axis Response^{7, 11}



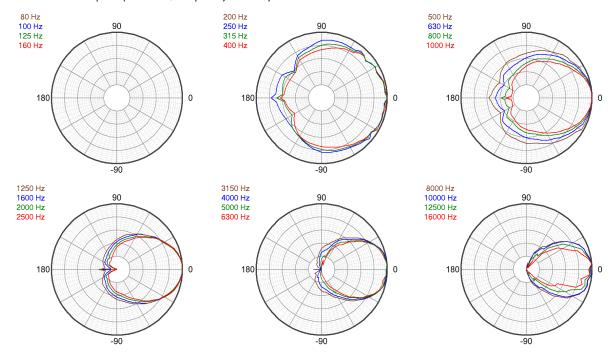






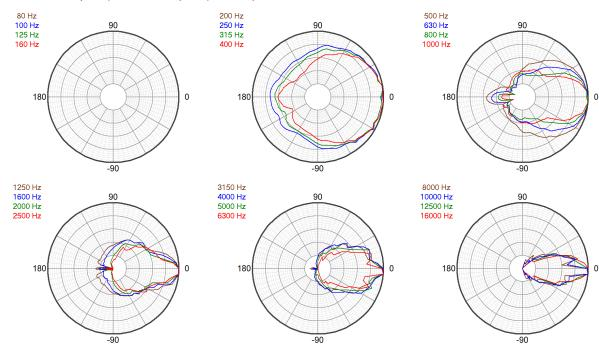




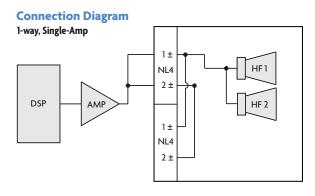


Horizontal Polar Response (30 dB Scale, 6 dB per Major Division)

Vertical Polar Response (30 dB Scale, 6 dB per Major Division)







Mechanical Specification Drawings

2D and 3D DWG dimensional drawings are available for download at www.fulcrum-acoustic.com/support .

Notes

¹**Performance Specifications** All acoustic specifications rounded to nearest whole number. External DSP with Fulcrum Acoustic-provided settings is required to achieve the specified performance.

² Operating Range The frequency range within which the processed response is within 10 dB of the average.

³ Power Handling Based on the AES power handling of the transducers.

⁴ Nominal Sensitivity The 1-meter-referenced SPL produced by a 1 watt band limited pink noise signal, with no processing applied.

⁵ Equalized Sensitivity The 1-meter-referenced SPL produced when an EIA-426-B signal is applied to an equalized loudspeaker system, at a level which produces a total power of 1 watt, in sum, to the loudspeaker subsections.

⁶ Equalized Maximum SPL The 1-meter-referenced SPL produced when an EIA-426-B signal is applied to an equalized loudspeaker system, at a level which drives at least one subsection to its rated power.

⁷ Resolution All response graphs are subjected to 1/6 octave cepstral smoothing with a gaussian weighting function.

⁸ Axial Sensitivity The SPL plotted against frequency for a 1 watt swept sine wave, referenced to 1 m with no signal processing.

⁹ Axial Processed Response The axial magnitude response with recommended signal processing applied.

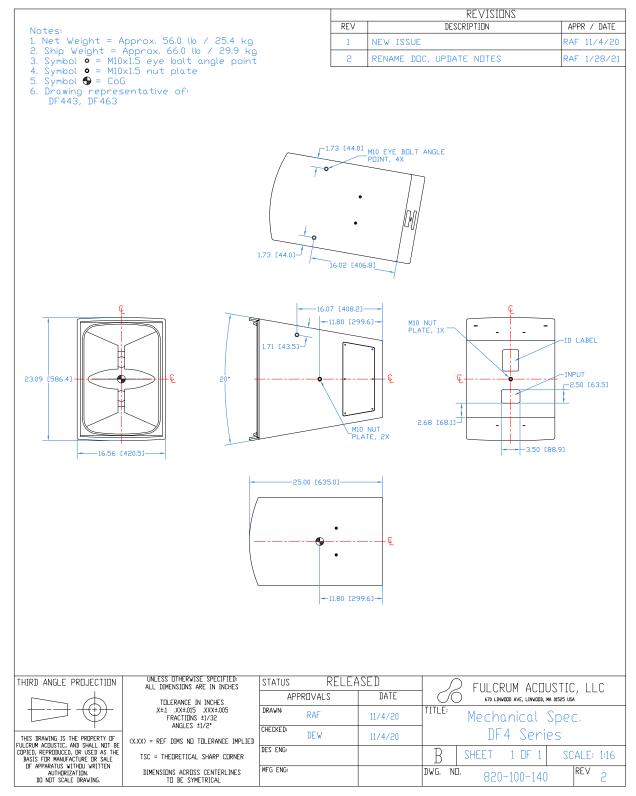
¹⁰ Axial Processed Phase Response The axial phase response with recommended signal processing applied, and latency removed.

¹¹ Horizontal / Vertical Off Axis Responses The magnitude response at various angles off axis, with recommended signal proceessing applied.

¹² Beamwidth The angle between the -6 dB points in a loudspeaker's polar response.

¹³ **Directivity Index (Di)** The ratio of the on-axis sound pressure squared to the spherical average of the sound pressure squared at a particular frequency expressed in dB. To convert the directivity index to directivity factor (Q) use the formula 10^{10/10}.

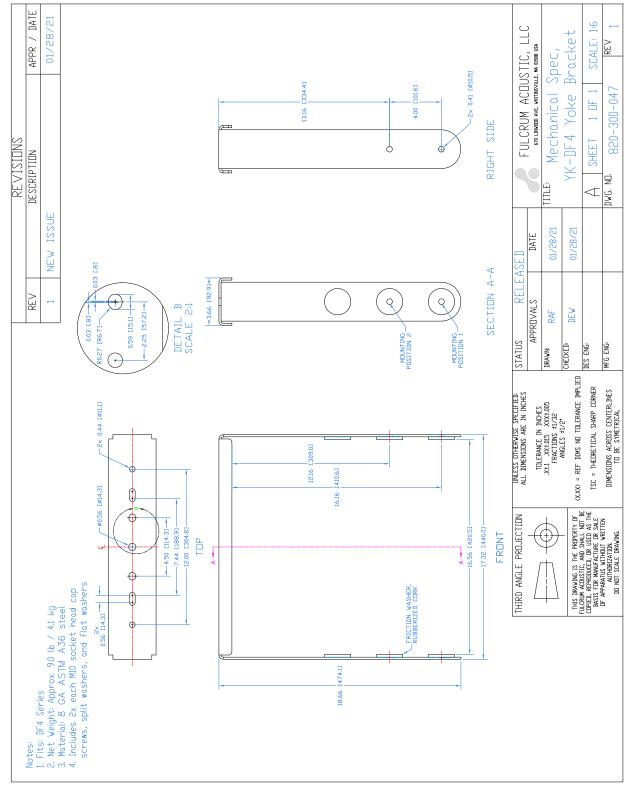




Drawing is reduced. Do not scale.



optional accessory



Drawing is reduced. Do not scale.



optional accessory

